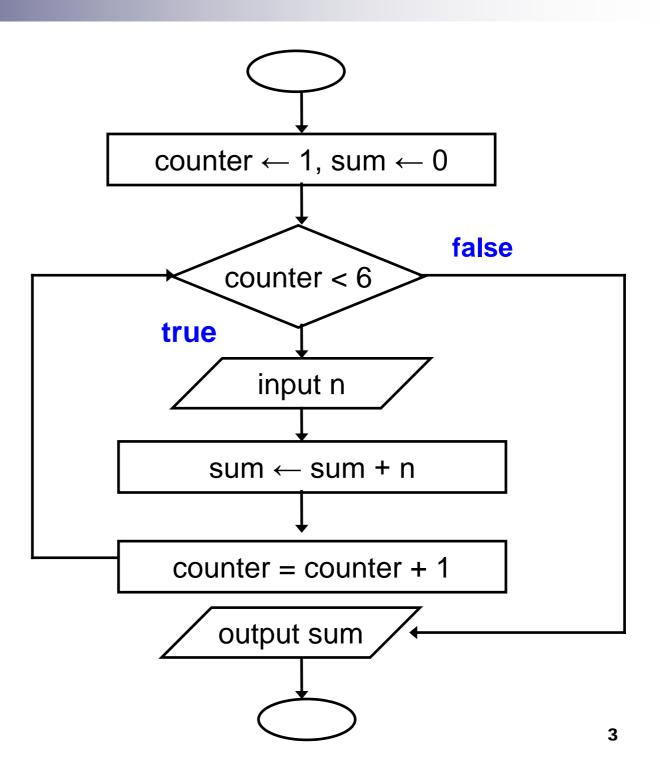
Looping



- Group of statements that are executed repeatedly while some condition remains true
- Each execution of the group of statements is called an iteration of the loop

Example

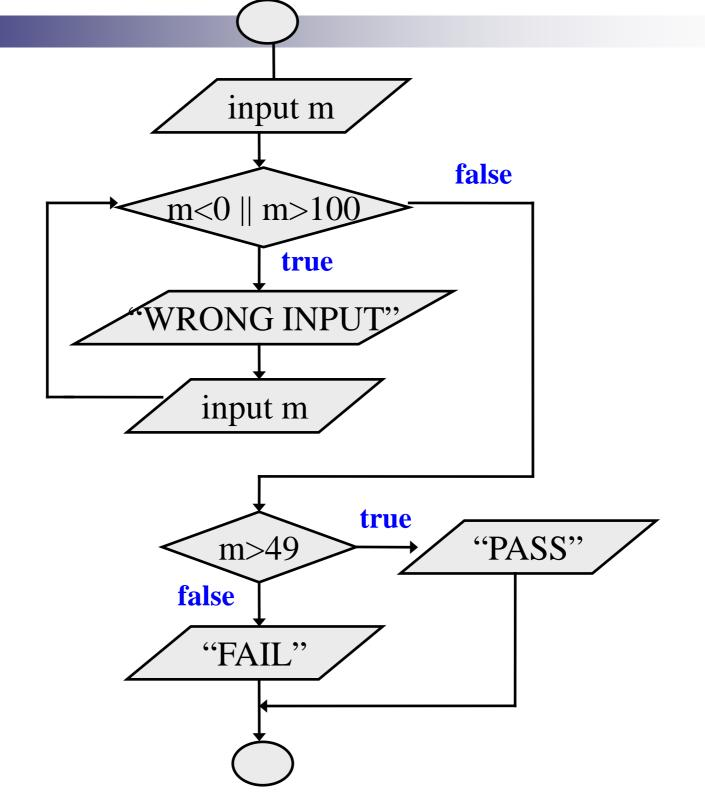
Read 5 integers and display the their sum

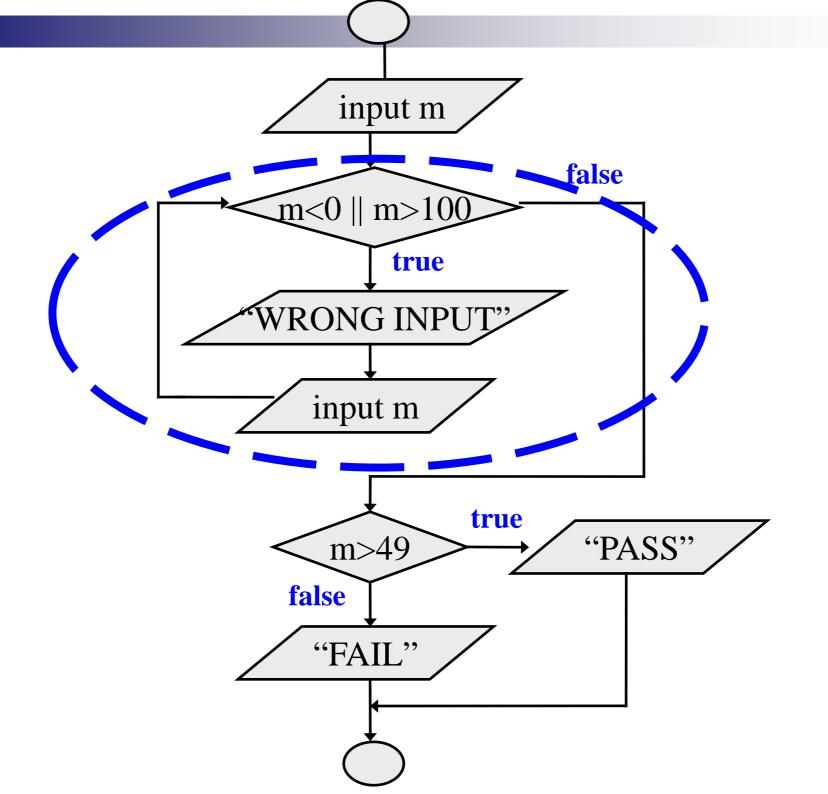




Given an exam marks as input, display the appropriate message based on the rules below:

- ☐ If marks is greater than 49, display "PASS", otherwise display "FAIL"
- However, for input outside the 0-100 range, display "WRONG INPUT" and prompt the user to input again until a valid input is entered





Looping: while statement

```
while (expression)
    statement;

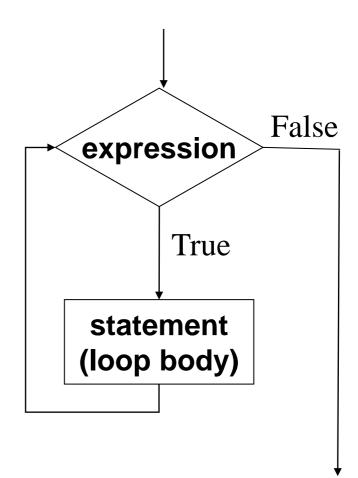
while (expression) {
    Block of statements;
}
```

The condition to be tested is any expression enclosed in parentheses. The expression is evaluated, and if its value is non-zero, the statement is executed. Then the expression is evaluated again and the same thing repeats. The loop terminates when the expression evaluates to 0.

Looping: while statement

```
while (expression) statement;
```

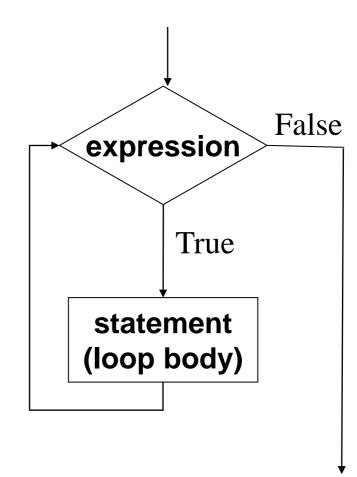
```
while (expression) {
    Block of statements;
}
```



Looping: while statement

```
while (expression) statement;
```

```
while (expression) {
    Block of statements;
```



The condition to be tested is any expression enclosed in parentheses. The expression is evaluated, and if its value is non-zero, the statement is executed. Then the expression is evaluated again and the same thing repeats. The loop terminates when the expression evaluates to 0.

Example

```
int i = 1, n;
scanf("%d", &n);
while (i <= n) {
    printf ("Line no : %d\n",i);
    i = i + 1;
}</pre>
```

Example

```
int weight;
scanf("%d", &weight);
while (weight > 65) {
  printf ("Go, exercise, ");
  printf ("then come back. \n");
  printf ("Enter your weight: ");
  scanf ("%d", &weight);
```

Sum of first N natural numbers

```
void main() {
   int N, count, sum;
   scanf ("%d", &N);
   sum = 0;
   count = 1;
   while (count <= N) {
       sum = sum + count;
       count = count + 1;
   printf ("Sum = %d\n", sum);
```

$SUM = 1^2 + 2^2 + 3^2 + ... + N^2$

```
void main() {
   int N, count, sum;
   scanf ("%d", &N);
   sum = 0;
   count = 1;
   while (count <= N) {
       sum = sum + count * count;
       count = count + 1;
   printf ("Sum = %d\n", sum);
   return 0;
```

Compute GCD of two numbers

```
void main() {
  int A, B, temp;
  scanf ("%d %d", &A, &B);
  if (A > B) {
      temp = A; A = B; B = temp;
  while ((B % A) != 0) {
       temp = B \% A;
       B = A;
       A = temp;
  printf ("The GCD is %d", A);
```

```
12) 45 ( 3

36

9) 12 ( 1

9

3) 9 ( 3

9

0
```

```
Initial: A=12, B=45
Iteration 1: temp=9, B=12, A=9
Iteration 2: temp=3, B=9, A=3
B\% A = 0 \rightarrow GCD is 3
```

Double your money

Suppose your Rs 10000 is earning interest at 1% per month. How many months until you double your money?

```
void main() {
  double my_money = 10000.0;
  int n=0;
  while (my_money < 20000.0) {
     my_money = my_money * 1.01;
     n++;
  }
  printf ("My money will double in %d months.\n",n);
}</pre>
```

Maximum of positive Numbers

```
void main() {
  double max = 0.0, next;
  printf ("Enter positive numbers, end with 0 or a
  negative number\n");
  scanf("%lf", &next);
  while (next > 0)
     if (next > max) max = next;
     scanf("%lf", &next);
  printf ("The maximum number is %lf\n", max);
```

Find the sum of digits of a number

```
void main()
  int n, sum=0;
  scanf ("%d", &n);
  while (n != 0) {
      sum = sum + (n \% 10);
      n = n / 10;
  printf ("The sum of digits of the number is %d \n", sum);
```

Looping: for Statement

Most commonly used looping structure in C

```
for ( expr1; expr2; expr3)
    statement;

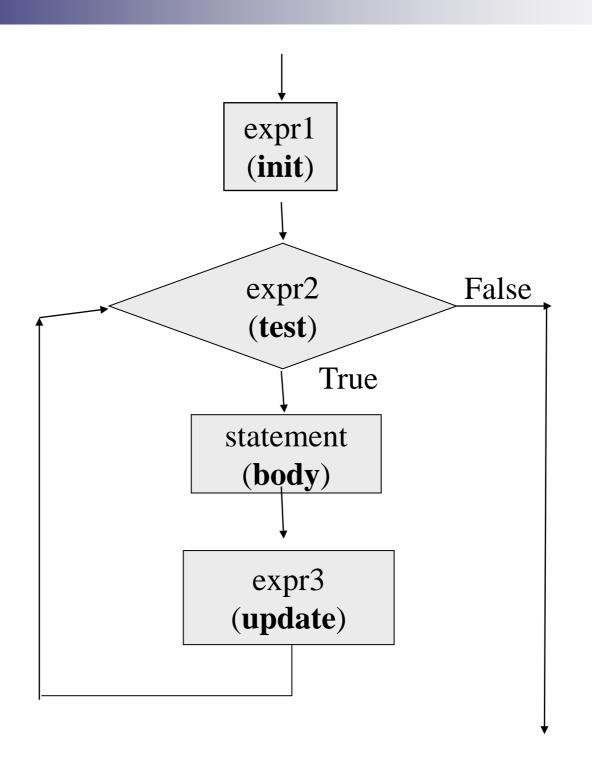
for ( expr1; expr2; expr3)
{
    Block of statements;
}
```

```
expr1 (init): initialize parameters
```

expr2 (test): test condition, loop continues if expression is non-0

expr3 (update): used to alter the value of the parameters after each iteration

statement (body): body of loop



Example: Computing Factorial

```
void main () {
   int N, count, prod;
   scanf ("%d", &N);
   prod = 1;
   for (count = 1;count <= N; ++count)
       prod = prod * count;
   printf ("Factorial = %d\n", prod);
```

Computing e^x series up to N terms

```
void main () {
   float x, term, sum;
   int n, count;
   scanf ("%f", &x);
   scanf ("%d", &n);
   term = 1.0; sum = 0;
   for (count = 1; count <= n; ++count) {
      sum += term;
      term *= x/count;
   printf ("%f\n", sum);
```

Computing e^x series up to 4 decimal places

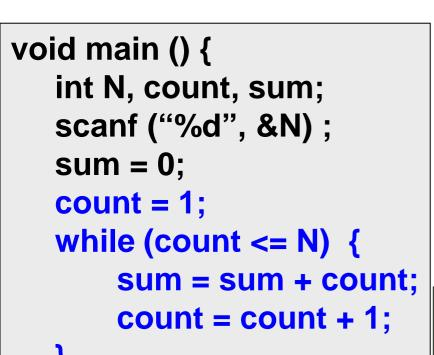
```
void main () {
   float x, term, sum;
   int cnt;
   scanf ("%f", &x);
   term = 1.0; sum = 0;
   for (cnt = 1; term \geq 0.0001; ++cnt) {
      sum += term;
      term *= x/cnt;
    printf ("%f\n", sum);
```

Equivalence of for and while

```
for (expr1; expr2; expr3) statement;
```

```
Same as
```

```
expr1;
while (expr2) {
    statement
    expr3;
}
```



printf ("%d\n", sum);

Sum of first N Natural Numbers

```
void main () {
   int N, count, sum;
   scanf ("%d", &N);
   sum = 0;
   for (count=1; count <= N; ++count)
        sum = sum + count;
   printf ("%d\n", sum);
}</pre>
```

Some observations on for

 Initialization, loop-continuation test, and update can contain arithmetic expressions

for
$$(k = x; k \le 4 * x * y; k += y / x)$$

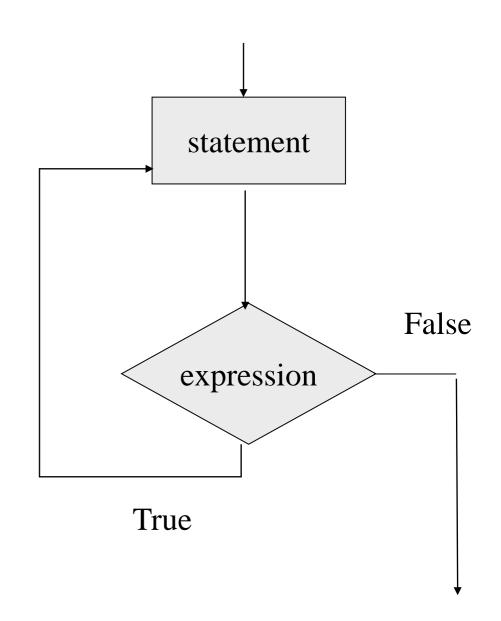
Update may be negative (decrement)

for
$$(digit = 9; digit >= 0; --digit)$$

- If loop continuation test is initially 0 (false)
 - Body of for structure not performed
 - No statement executed
 - Program proceeds with statement after for structure

Looping: do-while statement

```
do
  statement;
while (expression);
do {
  Block of statements;
} while (expression);
```



Example

Problem: Prompt user to input "month" value, keep prompting until a correct value of month is given as input

```
do {
    printf ("Please input month {1-12}");
    scanf ("%d", &month);
} while ((month < 1) || (month > 12));
```

Decimal to binary conversion (prints binary in reverse order)

```
void main() {
   int dec;
   scanf ("%d", &dec);
   do
      printf ("%2d", (dec % 2));
      dec = dec / 2;
   } while (dec != 0);
   printf ("\n");
```

Echo characters typed on screen until end of line

```
void main () {
    char echo:
    do {
       scanf ("%c", &echo);
       printf ("%c",echo);
    } while (echo != '\n');
```

Specifying "Infinite Loop"

```
while (1) {
  statements
}
```

```
for (; ;)
{
    statements
}
```

```
do {
   statements
} while (1);
```



- Break out of the loop body { }
 - can use with while, do while, for, switch
 - □ does not work with if, else
- Causes immediate exit from a while, do/while, for or switch structure
- Program execution continues with the first statement after the structure

An Example

```
void main() {
  int fact, i;
  fact = 1; i = 1;
  while (i<10) {/* run loop -break when fact >100*/
      fact = fact * i;
      if (fact > 100) {
             printf ("Factorial of %d above 100", i);
             break; /* break out of the while loop */
```

Test if a number is prime or not

```
void main() {
  int n, i=2;
  scanf ("%d", &n);
  while (i < n) {
       if (n \% i == 0) {
              printf ("%d is not a prime \n", n);
              break;
       ++i;
  if (i == n) printf ("%d is a prime \n", n);
```

More efficient??

```
void main() {
  int n, i = 2, flag = 0;
  double limit;
  scanf ("%d", &n);
  limit = sqrt(n);
  while (i <= limit) {
       if (n \% i == 0) {
              printf ("%d is not a prime \n", n);
              flag = 1; break;
       i = i + 1;
  if (flag == 0) printf ("%d is a prime \n", n);
```

The continue Statement

- Skips the remaining statements in the body of a while, for or do/while structure
 - Proceeds with the next iteration of the loop
- while and do/while loop
 - Loop-continuation test is evaluated immediately after the continue statement is executed
- for loop
 - expr3 is evaluated, then expr2 is evaluated

An Example with break and continue

```
void main() {
  int fact = 1, i = 1;
  while (1) {
     fact = fact * i;
     ++i;
     if (i <= 10)
        continue; /* not done yet! Go to loop and
                    perform next iteration*/
     break;
```

Some Loop Pitfalls

```
while (sum <= NUM);
sum = sum+2;
```

```
for (i=0; i<=NUM; ++i);
sum = sum+i;
```

```
for (i=1; i!=10; i=i+2)
sum = sum+i;
```

```
double x;
for (x=0.0; x<2.0; x=x+0.2)
printf("%.18f\n", x);
```

Nested Loops: Printing a 2-D Figure

How would you print the following diagram?

```
* * * * * *

* * * * *
```

```
repeat 3 times

print a row of 5 *'s

print *

repeat 5 times

print *
```

Nested Loops

```
const int ROWS = 3;
const int COLS = 5;
row = 1;
while (row <= ROWS) {
   /* print a row of 5 *'s
  */
    ++row;
```

```
row = 1;
while (row <= ROWS) {
    /* print a row of 5 *'s */
                                 outer
                                 loop
    col = 1;
    while (col <= COLS) {
        printf ("* ");
                                inner
         col++;
                                loop
    printf("\n");
    ++row;
```

2-D Figure: with for loop

```
Print

* * * * * *

* * * * *
```

```
const int ROWS = 3;
const int COLS = 5;
for (row=1; row<=ROWS; ++row) {
   for (col=1; col<=COLS; ++col) {
        printf("* ");
   printf("\n");
```

Another 2-D Figure

```
Print
*
* *
* *
* * *
* * * *
```

```
const int ROWS = 5;
int row, col;
for (row=1; row<=ROWS; ++row) {
   for (col=1; col<=row; ++col) {
        printf("* ");
   printf("\n");
```

Yet Another One

```
Print
* * * * *
* * * *
* * *
```

```
const int ROWS = 5;
int row, col;
for (row=0; row<ROWS; ++row) {
   for (col=1; col<=row; ++col)
       printf(" ");
   for (col=1; col<=ROWS-row; ++col)
       printf("* ");
    printf ("\n");
```

break and continue with nested loops

- For nested loops, break and continue are matched with the nearest loops (for, while, dowhile)
- Example:

```
while (i < n) {
    for (k=1; k < m; ++k) {
        if (k % i == 0) break;
        }
        i = i + 1; ← Breaks here
    }</pre>
```

Example

```
void main()
   int low, high, desired, i, flag = 0;
   scanf("%d %d %d", &low, &high, &desired);
   i = low;
   while (i < high) {
     for (j = i+1; j \le high; ++j) {
        if (j % i == desired) {
          flag = 1;
          break;
                        Breaks here
     if (flag == 1) break; <-
     i = i + 1;
                        Breaks here
```

The comma operator

- Separates expressions
- Syntax

```
expr-1, expr-2, ..., expr-n
```

- □ expr-1, expr-2,...are all expressions
- Is itself an expression, which evaluates to the value of the last expression in the sequence
- Since all but last expression values are discarded, not of much general use
- But useful in for loops, by using side effects of the expressions

Example

We can give several expressions separated by commas in place of expr1 and expr3 in a for loop to do multiple assignments for example

```
for (fact=1, i=1; i<=10;++ i)
fact = fact * i;

for (sum=0, i=1; i<=N; ++i)
sum = sum + i * i;
```